ESL Lesson Plan

Pray for your students and yourself.	Date used:	
Name of book, lesson title and/or number, pages:		
Lesson objective:		
Visual or teaching aids needed:		

Devotion Time

(5 minutes: Scripture verse followed by prayer, presented at some point during class)

Greeting (5 minutes: warm-up activity, homework review, and/or topic introduction, followed by opening prayer)

Introduce New Vocabulary (15 minutes: 8-12 words, presented with visuals or mime, using TPR, repetition, and dictation drills)

Sentences Using Vocabulary (15 minutes: grammar explanation as needed, followed by repetition, substitution, question/answer and/or chain drills)

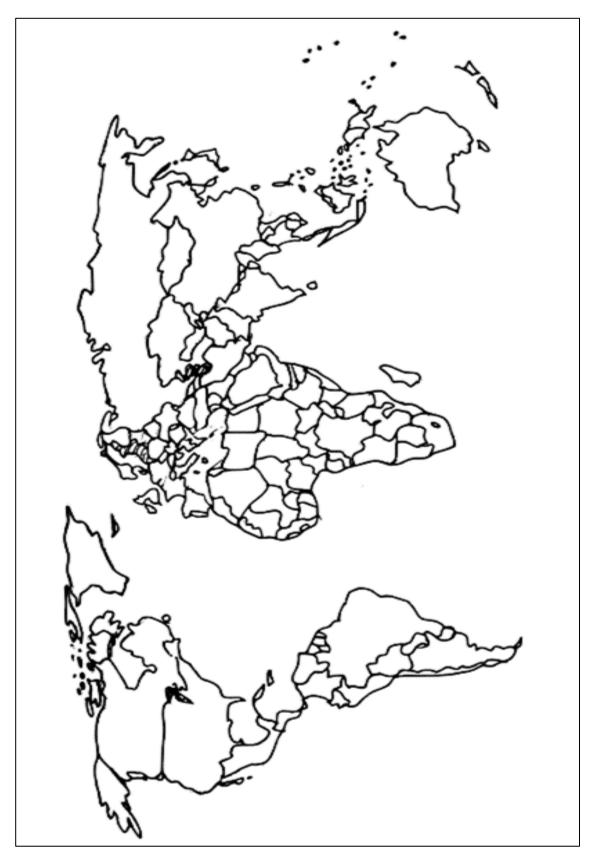
Pronunciation Practice (5 minutes for beginner, 10 minutes for intermediate/advanced)

Communication Practice Activities (40 minutes: include a minimum of five)

Closing (5 minutes: review new words and/or give homework assignment, ending with prayer)


How are you?	Fine thanks! And you?	pencil	table
clock	paper	book	chair

Lesson 4 CPA 1



Lesson 6 CPA 6

NAME	PHONE NUMBER	PHONE NUMBER
		564-982-1087
		213-405-7891
		482-079-1387
		513-843-0092
		420-841-9562
		849-550-3990
		330-216-4738
		910-443-5925
		352-740-8642
		832-596-5367
		617-324-3488
		483-769-2646
		_



Lesson 7 CPA 7

(first name)		(last name)	
	/ \ = L\		
(house number)	(street)	(apartment number)	
(city)	(state)	(zip code)	
(first name)		(last name)	
·····			
(house number)	(street)	(apartment number)	
(city)	(state)	(zip code)	
(first name)		(last name)	
(house number)	(street)	(apartment number)	
(city)	(state)	(zip code)	

Lesson 9 CPA 7

fix	broken	window	bathroom
	The second secon		
Pr			
sink	shower	toilet	door

Lesson 10 CPA 5

in	under	on	floor
bookshelf	bed	bedroom	desk

Lesson 11 CPA 4

kitchen	close	stove	light
	OF THE		
open	turn on turn off	refrigerator	oven

Lesson 12 CPA 5

play	park	Have fun!	ball
	A A A A A A A A A A A A A A A A A A A		
tennis	soccer	basketball	baseball

Lesson 13 CPA 7


wear	windy	warm	Me too!
skirt	shirt	jacket	dress

Lesson 14 CPA 5

coat	hat	gloves	boots
	Martin 22	R B B B B B B B B B B B B B B B B B B B	
winter	please	scarf	pants

Lesson 15 CPA 5


take	should	It's raining.	umbrella
	 ✓ °°° X 		
			0
t-shirt	blouse	shoes	jeans




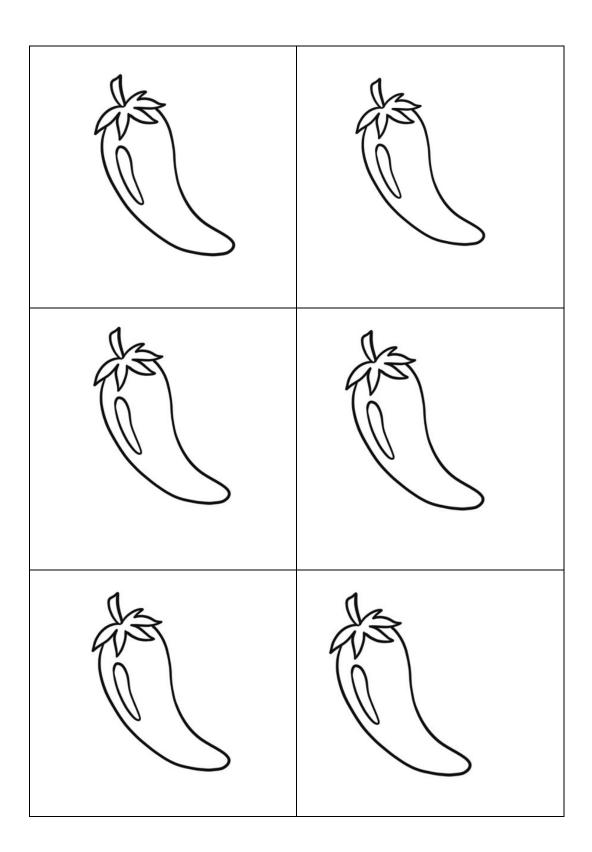
How Many?


A:	B:
C:	D:
E:	F:
G:	H:
1:	J:

Lesson 19 CPA 4

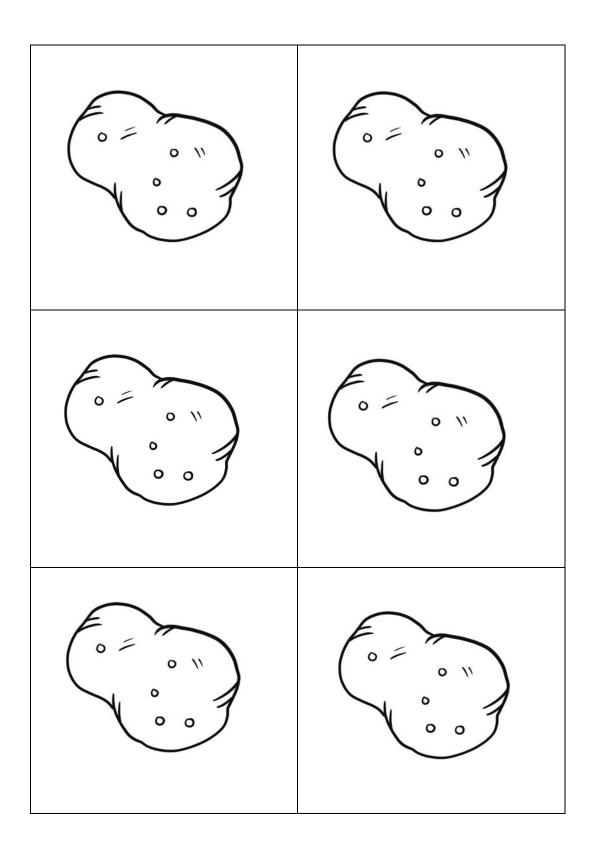


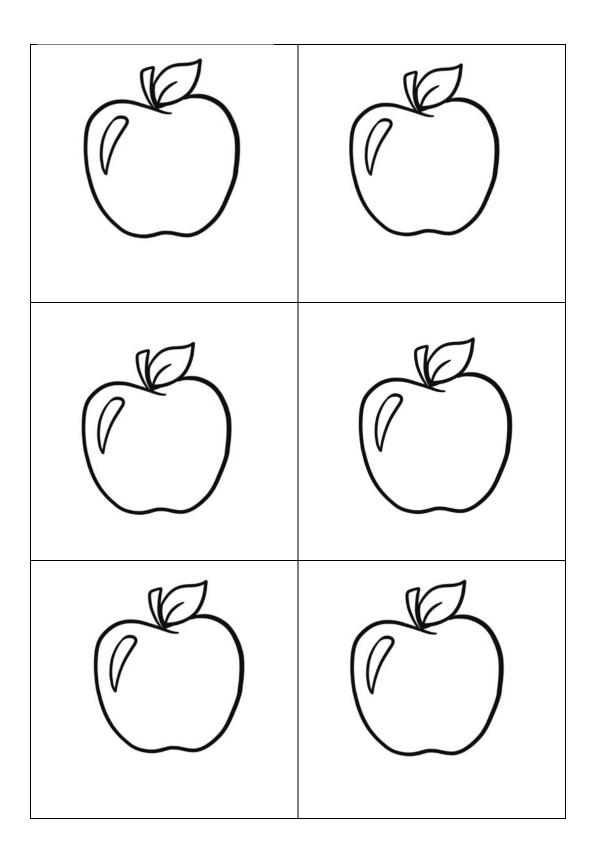





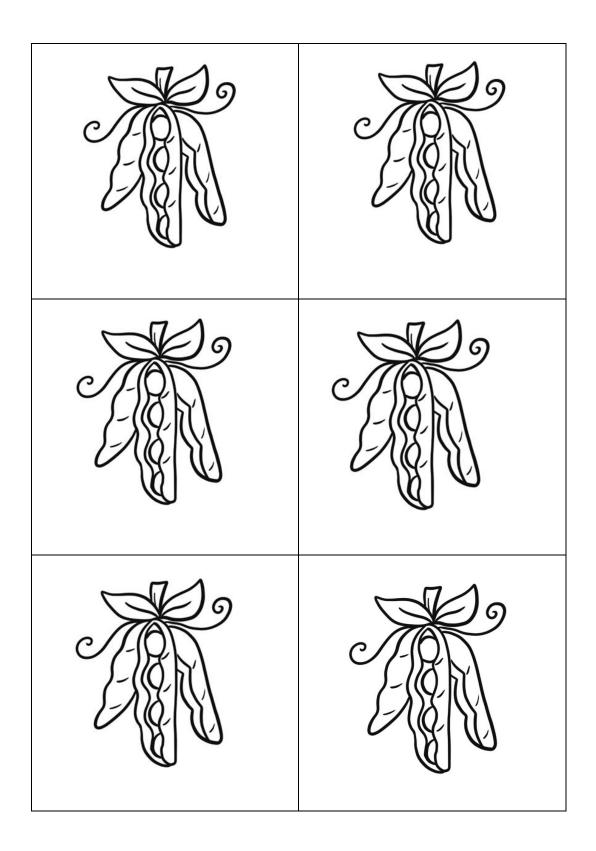


Lesson 19 CPA 5c









Here you go.	hello	yellow	red
purple	orange	brown	green

Number Chart

1	2	3	4	5	6	7	8	9	10
11	12	13	14	15	16	17	18	19	

100 Chart

1	2	3	4	5	6	7	8	9	10
11	12	13	14	15	16	17	18	19	20
21	22	23	24	25	26	27	28	29	30
31	32	33	34	35	36	37	38	39	40
41	42	43	44	45	46	47	48	49	50
51	52	53	54	55	56	57	58	59	60
61	62	63	64	65	66	67	68	69	70
71	72	73	74	75	76	77	78	79	80
81	82	83	84	85	86	87	88	89	90
91	92	93	94	95	96	97	98	99	100

MAY

SUNDAY	MONDAY	TUESDAY	WEDNESDAY	THURSDAY	FRIDAY	SATURDAY
	1	2	3	4	5	6
7	8	9	10	11	12	13
14	15	16	17	18	19	20
21	22	23	24	25	26	27
28	29	30	31			

Use calendar from Lesson 27 CPA 6.

Student A:

What day is _____

Thursday, May 4?

Sunday, May 7?

Tuesday, May 9?

Monday, May 15?

Friday, May 19?

Wednesday May 24?

Saturday, May 27?

Student B:

What day is _____

Friday, <u>May 5?</u>

Monday, May 8?

Thursday, May 11?

Saturday, May 13?

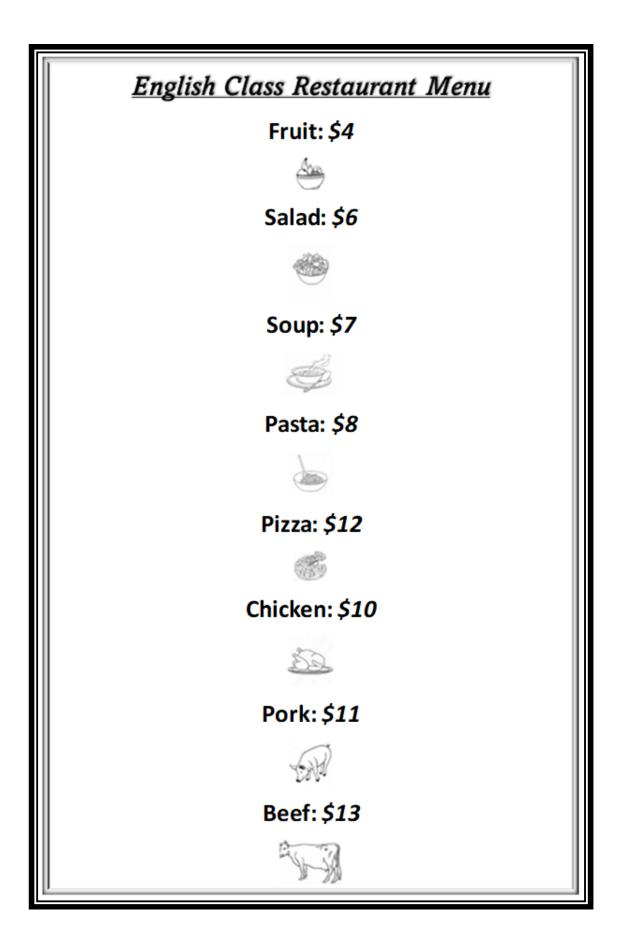
Wednesday, May 17?

Sunday, May 21?

Tuesday, <u>May 3?</u>

housekeeper	teacher	farmer	factory worker
	HOMEWORK:		
cook	doctor	bus driver	work

aisle	salt	rice	cereal
AISLE 6 Rice Cereal	SALT	RICEL 1. 1. 0 0. 1. 0 0. 0	Cereal
	BREAD	FLOUR	SUGAR
cheese	bread	flour	sugar



breakfast	water	tea	milk
			MILK K
	P	NC	
drink	juice	coffee	but